

Focus Funds

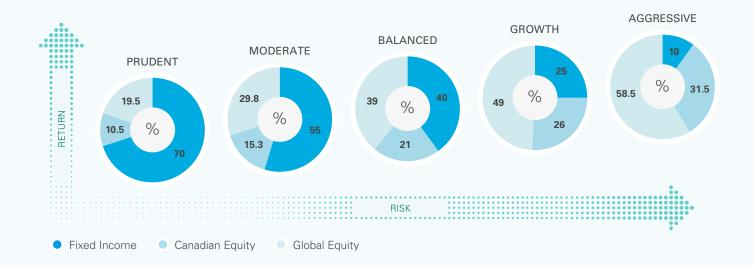
Designed to simplify your life

Focus Funds are...

- Five (5) turnkey portfolio funds that do not require any intervention from the advisor
- Well-diversified funds by asset class, geographic region and economic sector, designed to ensure optimal return potential
- Access to a multi-management approach that offers different complementary management styles, ensuring a well-diversified portfolio

Why choose Focus Funds?

- Simplicity and efficiency: simple and predictable portfolios with a fixed asset allocation and monthly rebalancing
- Ideal solution for investors who want their portfolio to reflect their risk tolerance at all times, regardless of the economic context
- Expertise: world-class portfolio managers selected by our experts and who have earned our trust over the years







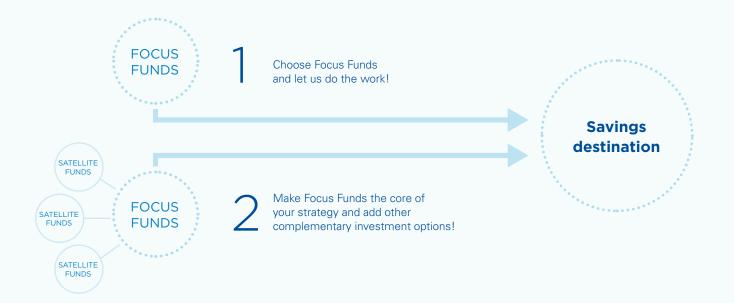
For more details on this Fund, see the Fund Performance and Overview page **ia.ca/funds-performance** and the <u>Know Your Funds brochure (F13-1052A)</u>

arget Allocations s at february 28, 2021	Focus Prudent	Focus Prudent	Focus Balanced	Focus Growth	Focus Aggressive
Canadian Fixed Income Bond (iAIM)	55.0%	41.5%	28.0%	17.5%	7.0%
Total- Canadian Fixed Income	55.0%	41.5%	28.0%	17.5%	7.0%
Global Fixed Income Global Fixed Income (PIMCO) Strategic Corporate Bond (iA Clarington) Floating Rate Income (Wellington Square)	7.0% 4.0% 4.0%	5.5% 4.0% 4.0%	4.0% 4.0% 4.0%	2.5% 2.5% 2.5%	1.0% 1.0% 1.0%
Total – Global Fixed Income	15.0%	13.5%	12.0%	7.5%	3.0%
Total – Fixed Income	70.0%	55.0%	40.0%	25.0%	10.0%
Canadian Equity					
Canadian Equity Growth (iAIM) Dividend (iAIM) Small-Cap Canadian Equity (iAIM)	5.7% 3.8% 1.0%	8.0% 5.3% 2.0%	11.0% 7.0% 3.0%	13.5% 8.5% 4.0%	16.5% 10.0% 5.0%
Total – Canadian Equities	10.5%	15.3%	21.0%	26.0%	31.5%
Global Equity Global Equity Global Dividend (Dynamic) Fidelity Global Concentrated Equity	4.8% 3.8%	8.0% 6.0%	9.5% 8.0%	12.0% 10.0%	14.0% 12.0%
Total – Global Equity	8.5%	14.0%	17.5%	22.0%	26.0%
International Equity International Equity (iAIM)	4.5%	6.5%	8.8%	10.8%	13.3%
Total – International Equity	4.5%	6.5%	8.8%	10.8%	13.3%
U.S. Equity Thematic Innovation (iAIM) U.S. Dividend Growth (iA Clarington) U.S. Multi–Factor Equity (iAIM)	2.8% 1.0% 1.3%	3.5% 2.0% 1.8%	5.0% 2.3% 2.5%	6.8% 2.5% 3.0%	6.0% 5.0% 3.8%
Total – U.S. Equity	5.0%	7.3%	9.8%	12.3%	14.8%
Emerging Markets Equity Emerging Markets (Jarislowsky Fraser)	1.5%	2.0%	3.0%	4.0%	4.5%
Total – Emerging Markets Equity	1.5%	2.0%	3.0%	4.0%	4.5%
Total – Global Equity	19.5%	29.8%	39.0%	49.0%	58.5%
Total – Equity	30.0%	45.0%	60.0%	75.0%	90.0%

Equity

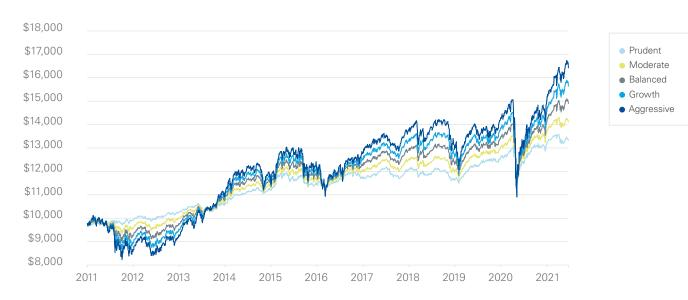
Fixed Income

Focus Funds: one savings destination, two ways to get there!



Net return on investment of \$10,000 since its creation¹

Focus Funds



Important: Past performance is no guarantee of future returns.

¹These returns are on a net basis, for the Classic Series 75/75 of the IAG SRP.

Management experience



Tej Rai, B.Sc. Econ, BSE Eng Senior Vice-President, Asset Allocation

Member of iAIM since 2020 with over 15 years of experience

Areas of expertise:

- Quantitative investing
- Strategic and tactical allocation
- Portfolio construction



Sébastien Mc Mahon, M.Sc. Econ, PRM, CFA

Senior Portfolio Manager, Diversified Funds and Chief Economist

Member of iAIM since 2013 with over 15 years of experience

Areas of expertise:

- Fundamental investing
- Econometrics
- Portfolio management

The teams of Tej Rai (asset allocation) and Sébastien Mc Mahon (economics) work closely together to optimize the composition of our managed solution portfolios.

INVESTED IN YOU.